Full Download: http://downloadlink.org/product/test-bank-for-physics-for-scientists-and-engineers-9th-edition-by-serway/

What is the average velocity during the time interval t = 1.0 s to t = 3.0 s?

1. The position of a particle moving along the x axis is given by $x = (21 + 22t - 6.0t^2)$ m, where t is in s.

Chapter 2—Motion in One Dimension

MULTIPLE CHOICE

a. -6.0 m/s

	b4.0 m/s c2.0 m/s d8.0 m/s e. 8.0 m/s				
	ANS: C	PTS:	2	DIF:	Average
2.		th a spe	ed of 450 m/s a	nd eme	ith its line of motion perpendicular to the face of the rges with a speed of 220 m/s, what is the bullet's
	ANS: B	PTS:	3	DIF:	Challenging
3.					is given by $x = 6.0t^2 - 1.0t^3$, where x is in meters and nen it achieves its maximum speed in the positive x
	ANS: D	PTS:	3	DIF:	Challenging
4.		ccelerat			is given for $t > 0$ by $v_x = (32.0t - 2.00t^3)$ m/s, where t n (after $t = 0$) it achieves its maximum displacement
	ANS: A	PTS:	3	DIF:	Challenging
5.					xis is given for $t > 0$ by $x = (t^3 - 3t^2 + 6t)$ m, where t inimum speed (after $t = 0$)?

e. 7 m

ANS: B

PTS: 2

DIF: Average

6. The position of a particle as it moves along the *x* axis is given by $x = 15e^{-2t}$ m, where *t* is in s. What is the acceleration of the particle at t = 1.0 s?

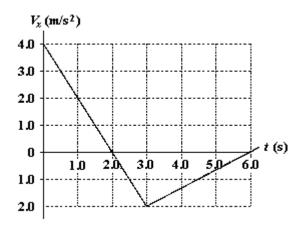
- a. 22 m/s
- b. 60 m/s
- c. 8.1 m/s
- d. 15 m/s
- e. 35 m/s

ANS: C

PTS: 2

DIF: Average

7. V_x is the velocity of a particle moving along the x axis as shown. If x = 2.0 m at t = 1.0 s, what is the position of the particle at t = 6.0 s?



- a. -2.0 m
- b. +2.0 m
- c. +1.0 m
- d. -1.0 m
- e. 6.0 m

ANS: D

PTS: 2

DIF: Average

8. A particle moving along the x axis has a position given by $x = (24t - 2.0t^3)$ m, where t is measured in s. What is the magnitude of the acceleration of the particle at the instant when its velocity is zero?

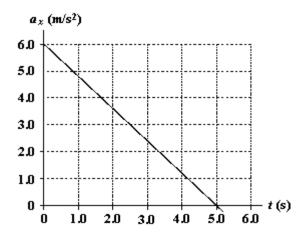
- a. 24 m/s^2
- b. zero
- c. 12 m/s^2
- d. 48 m/s^2
- e. 36 m/s^2

ANS: A

PTS: 2

DIF: Average

9. At t = 0, a particle is located at x = 25 m and has a velocity of 15 m/s in the positive x direction. The acceleration of the particle varies with time as shown in the diagram. What is the velocity of the particle at t = 5.0 s?



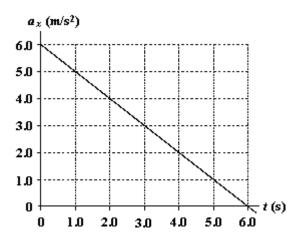
- a. +15 m/s
- b. -15 m/s
- c. +30 m/s
- d. 0
- e. -1.2 m/s

ANS: C

PTS: 2

DIF: Average

10. At t = 0, a particle is located at x = 25 m and has a velocity of 15 m/s in the positive x direction. The acceleration of the particle varies with time as shown in the diagram. What is the position of the particle at t = 5.0 s?



- a. 175 m
- b. 125 m
- c. 138 m
- d. 154 m
- e. 165 m

ANS: D

PTS: 3

DIF: Challenging

- 11. A particle confined to motion along the x axis moves with constant acceleration from x = 2.0 m to x = 8.0 m during a 2.5-s time interval. The velocity of the particle at x = 8.0 m is 2.8 m/s. What is the acceleration during this time interval?
 - a. 0.48 m/s^2
 - b. 0.32 m/s^2
 - c. 0.64 m/s^2

	ANS: B	PTS: 3	DIF:	Challenging
12.		•		locity of 4.0×10^6 m/s and a constant acceleration of after it has traveled a distance of 80 cm?
	ANS: A	PTS: 2	DIF:	Average
13.	1			is a velocity of 20 cm/s when its position is $x = 10$ the acceleration of the particle?
	ANS: A	PTS: 2	DIF:	Average
14.		0 0		ges its velocity from 40 m/s to 80 m/s in a distance e vehicle during this time?
	ANS: C	PTS: 2	DIF:	Average
15.				on along the x axis goes from $x = 10$ m to $x = 50$ m. n/s. What is the acceleration of the particle?
	ANS: D	PTS: 2	DIF:	Average
16.		nfacturer claims that its	_	ct will, starting from rest, travel 0.40 km in 9.0 s. a required to do this?
	ANS: A	PTS: 2	DIF:	Average

 $\begin{array}{ll} d. & 0.80 \text{ m/s}^2 \\ e. & 0.57 \text{ m/s}^2 \end{array}$

17.	An automobile traveling along a straight road increases its speed from 30.0 m/s to 50.0 m/s in a distance of 180 m. If the acceleration is constant, how much time elapses while the auto moves this distance? a. 6.00 s b. 4.50 s c. 3.60 s d. 4.00 s e. 9.00 s										
	ANS: B	PTS:	2	DIF:	Average						
18.		a veloc			celeration increases its <i>x</i> coordinate by 80 m in a nd of this time. Determine the acceleration of the						
	ANS: C	PTS:	2	DIF:	Average						
19.	 An electron, starting from rest and moving with a constant acceleration, travels 2.0 cm in 5.0 ms. What is the magnitude of this acceleration? a. 2.5 km/s² b. 0.80 km/s² c. 1.6 km/s² d. 1.3 km/s² e. 3.2 km/s² 										
	ANS: C	PTS:	1	DIF:	Easy						
20.	-				0 s with an acceleration of +2.0 cm/s ² . For the next What is the position of the particle at the end of this						
	ANS: B	PTS:	2	DIF:	Average						
21.	 A rocket, initially at rest, is fired vertically with an upward acceleration of 10 m/s². At an altitude of 0.50 km, the engine of the rocket cuts off. What is the maximum altitude it achieves? a. 1.9 km b. 1.3 km c. 1.6 km d. 1.0 km e. 2.1 km 										
	ANS: D	PTS:	3	DIF:	Challenging						

22.	A ball is thrown vertically upward with an initial speed of 20 m/s. Two seconds later, a stone is thrown vertically (from the same initial height as the ball) with an initial speed of 24 m/s. At what height above the release point will the ball and stone pass each other? a. 17 m b. 21 m c. 18 m d. 27 m e. 31 m									
	ANS: A	PTS: 3	DIF: Challengi	ng						
23.				18 m/s when it reaches one fourth of its nunch) speed of the object?						
	ANS: D	PTS: 3	DIF: Challengi	ng						
24.		above the ground. Ho		locity of 20 m/s downward. The top of es between the instant of release and the						
	ANS: A	PTS: 2	DIF: Average							
25.	ground. At the same	instant $(t = 0)$, a second	object is propelle	10 m/s from a height of 60 m above the ed vertically upward from ground level the two objects pass each other?						
			C							
26.				an acceleration of 20 m/s ² for 6.0 s until um height above the ground will the						
	ANS: A	PTS: 3	DIF: Challengi	ng						

- 27. A rock is thrown downward from an unknown height above the ground with an initial speed of 10 m/s. It strikes the ground 3.0 s later. Determine the initial height of the rock above the ground. a. 44 m
 - b. 14 m
 - c. 74 m
 - d. 30 m
 - e. 60 m
 - ANS: C PTS: 2 DIF: Average
- 28. A ball thrown vertically from ground level is caught 3.0 s later when it is at its highest point by a person on a balcony which is 14 m above the ground. Determine the initial speed of the ball.
 - a. 19 m/s
 - b. 4.7 m/s
 - c. 10 m/s
 - d. 34 m/s
 - e. 17 m/s
 - ANS: A PTS: 2 DIF: Average
- 29. An object is thrown vertically upward such that it has a speed of 25 m/s when it reaches two thirds of its maximum height above the launch point. Determine this maximum height.
 - a. 64 m
 - b. 48 m
 - c. 32 m
 - d. 96 m
 - e. 75 m
 - ANS: D PTS: 2 DIF: Average
- 30. The velocity at the midway point of a ball able to reach a height y when thrown with velocity v_i at the origin is:
 - a. 2

 - gy
 - ANS: C
- PTS: 2
- DIF: Average
- 31. When Jim and Rob ride bicycles, Jim can only accelerate at three quarters the acceleration of Rob. Both start from rest at the bottom of a long straight road with constant upward slope. If Rob takes 5.0 minutes to reach the top, how much earlier should Jim start to reach the top at the same time as Rob?
 - a. 25 s
 - b. 40 s
 - c. 46 s
 - d. 55 s
 - e. 75 s
 - ANS: C PTS: 3 DIF: Challenging

- 32. When starting from rest at the bottom of a straight road with constant upward slope, Joan bicycles to the top 50.0 s ahead of Sally, whose travel time is 5.00 minutes. What is the ratio of Joan's acceleration to Sally's acceleration?
 - a. 0.694
 - b. 0.833
 - c. 1.20
 - d. 1.44
 - e. 6.00
 - ANS: D
- PTS: 2
- DIF: Average
- 33. To help Kim practice for the Special Olympics, Sally runs beside him for half the required distance. She runs the remaining distance at her regular speed and arrives 90 seconds ahead of Kim. What is the ratio of Sally's regular speed to Kim's speed? Use t_{Kim} for Kim's total time.
 - a. $\frac{t_{15m}}{90 \text{ s}}$
 - b. $\frac{t_{15m}}{t_{15m} 90 \text{ s}}$
 - c. $\frac{t_{Em}}{t_{Em} 180 \text{ s}}$
 - d. $\frac{t_{\text{KSM}}}{180 \text{ s}}$
 - e. $\frac{t_{Kim} 90 \text{ s}}{t_{Kim} 180 \text{ s}}$
 - ANS: C
- PTS: 2
- DIF: Average
- 34. The position of a particle moving along the y axis has a position given by

$$y = 0.20\text{m} + \left(8.0 \, \frac{\text{m}}{\text{s}}\right) t - \left(10 \, \frac{\text{m}}{\text{s}^2}\right) t^2$$

Is there any time interval during which the particle is not moving?

- a. Yes, from 0.60 s to 1.00 s.
- b. Yes, from 0.795 s to 0.805 s.
- c. Yes, at the time t = 0.80 s.
- d. No, the velocity is never zero.
- e. No, an instant is not the same as a time interval.
- ANS: E
- PTS: 1
- DIF: Easy
- 35. A particle moving along the *x* axis has a position given by $x = 54t 2.0t^3$ m. At the time t = 3.0 s, the speed of the particle is zero. Which statement is correct?
 - a. The particle remains at rest after t = 3.0 s.
 - b. The particle no longer accelerates after t = 3.0 s.
 - c. The particle can be found at positions x < 0 m only when t < 0 s.
 - d. All of the above are correct.
 - e. None of the above is correct.
 - ANS: E
- PTS: 2
- DIF: Average

- 36. Two identical balls are at rest side by side at the bottom of a hill. Some time after ball A is kicked up the hill, ball B is given a kick up the hill. Ball A is headed downhill when it passes ball B headed up the hill. At the instant when ball A passes ball B,
 - a. it has the same position and velocity as ball B.
 - b. it has the same position and acceleration as ball B.
 - c. it has the same velocity and acceleration as ball B.
 - d. it has the same displacement and velocity as ball B.
 - it has the same position, displacement and velocity as ball B.

ANS: B

PTS: 1

DIF: Easy

37. The position of an object at equal time intervals is shown below:

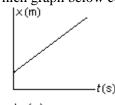


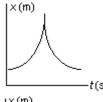


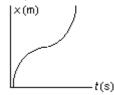




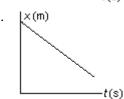
Which graph below correctly represents position versus time for this object?



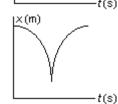




b.



d.





- 38. Two identical balls are at rest and side by side at the top of a hill. You let one ball, A, start rolling down the hill. A little later you start the second ball, B, down the hill by giving it a shove. The second ball rolls down the hill along a line parallel to the path of the first ball and passes it. At the instant ball B passes ball A:
 - a. it has the same position and the same velocity as A.

PTS: 1

- b. it has the same position and the same acceleration as A.
- c. it has the same velocity and the same acceleration as A.
- d. it has the same displacement and the same velocity as A.
- it has the same position, displacement and velocity as A.

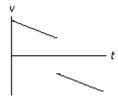
ANS: B

ANS: E

PTS: 2

DIF: Average

39. The graph below shows the velocity versus time graph for a ball. Which explanation best fits the motion of the ball as shown by the graph?



- The ball is falling, is caught, and is thrown down with greater velocity.
- The ball is rolling, stops, and then continues rolling.
- The ball is rising, hits the ceiling, and falls down.

	e.			_			or, and board then is		•	
	AN	IS:	C		PTS:	1		DIF:	: Easy	
40.	afte are: a. b. c. d.	er he: 10 9.0 9.0		8 m/s ² . 8 m/s ² . 8 m/s ² . 0 m/s ² .	nch, to				ench at a velocity of 10 m/s. One tenth of a second res, the magnitudes of his velocity and acceleration	
	AN	S:	A		PTS:	1		DIF:	: Easy	
41.		Five motion diagrams in which points represent the positions of an object at equal time intervals are shown below. Which statement is correct?								
	B C C E	•								
	 a. A has the greatest speed and the greatest acceleration. b. C has decreasing speed. c. D slows down and then speeds up. d. D speeds up and then slows down. e. E has a greater speed than A. 									
	AN	IS:	D		PTS:	2		DIF:	: Average	
42.	bac from a.	b. Mike has run a greater distance and his displacement is greater than Joan's.c. Joan has run a greater distance, but her displacement is less than Mike's.d. Mike has run a greater distance, but his displacement is less than Joan's.								
	AN	IS:	C		PTS:	1		DIF:	: Easy	
43.	oth a. b. c.	 b. Their velocities are equal but their accelerations are equal and opposite. c. Their accelerations are equal but their velocities are equal and opposite. d. Their velocities and accelerations are both equal and opposite. 								
	AN	IS:	C		PTS:	1		DIF:	: Easy	
44.	A car travels north at 30 m/s for one half hour. It then travels south at 40 m/s for 15 minutes. The total distance the car has traveled and its displacement are:									

- a. 18 km; 18 km S.
- b. 36 km; 36 km S.
- c. 36 km; 36 km N.
- d. 90 km; 18 km N.
- e. 90 km; 36 km N.

ANS: D

PTS: 2

DIF: Average

- 45. A skier leaves a ski jump with a horizontal velocity of 29.4 m/s. The instant before she lands three seconds later, the magnitudes of the horizontal and vertical components of her velocity are:
 - a. 0; 29.4 m/s.
 - b. 29.4 m/s; 0.
 - c. 29.4 m/s; 29.4 m/s.
 - d. 29.4 m/s; 41.6 m/s.
 - e. 41.6 m/s; 41.6 m/s.

ANS: C

PTS: 2

DIF: Average

- 46. The equation that solves a problem is $\left(18\frac{\text{m}}{\text{s}}\right)^2 \left(0\frac{\text{m}}{\text{s}}\right)^2 = 2\left(3.0\frac{\text{m}}{\text{s}^2}\right)(3.0\text{ m})$. The problem is:
 - a. What is the initial velocity of a car that goes from rest to 18 m/s in 3.0 s?
 - b. What is the final velocity of a car that goes from rest to 18 m/s in 3.0 s?
 - c. What is the initial velocity of a car that accelerates at 18 m/s for 3.0 s?
 - d. What is the final velocity of a car that accelerates at 3.0 m/s² over a 6.0 m distance?
 - e. What is the final velocity of a car that accelerates at 3.0 m/s² over a 3.0 m distance?

ANS: E

PTS: 2

DIF: Average

- 47. The equation that solves a problem is $6.4 \text{ m} = 20 \text{ m} + 3.0 \frac{\text{m}}{\text{s}} (2.0 \text{ s}) 4.9 \frac{\text{m}}{\text{s}^2} (2.0 \text{ s})^2$. The problem is:
 - a. How far above its initial position does a rock travel in 2.0 s when thrown up from a point 40 m above the ground?
 - b. How far below its initial position does a rock travel in 2.0 s when thrown up from a point 40 m above the ground?
 - c. What is the position relative to the ground of a rock thrown up at 3.0 m/s from a roof 20 m above the ground 2.0 s after it is released?
 - d. What is the change in position relative to the ground of a rock thrown up at 3.0 m/s from a roof 20 m above the ground 2.0 s after it is released?
 - e. What is the position relative to the ground of a rock thrown up at 3.0 m/s from a roof 20 m above the ground if its maximum height is 33.6 m?

ANS: C

PTS: 2

DIF: Average

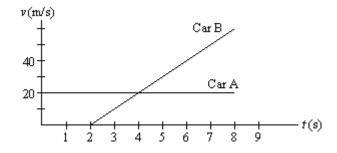
- 48. Dallas says that any change in velocity is directly proportional to the time interval over which the change took place. Dana says that is true only when the acceleration is constant. Which one, if either, is correct?
 - a. Dana, because it is true only when the acceleration is constant.
 - b. Dallas, because we can define a_x , avg so that $\Delta v_x = a_x$, avg Δt .
 - c. Dallas, because $a_{x, \text{ avg}}$ always is equal to $\frac{a_{x,i} + a_{x,f}}{2}$.
 - d. All the above are correct.
 - e. Only (a) and (b) above are correct.

ANS: A

PTS: 2

DIF: Average

- 49. The area under a graph of v_x vs. t from $t = t_i$ to $t = t_f$ represents
 - a. x_i .
 - b. x_f .
 - c. $x_f x_i$.
 - d. $\frac{1}{2}(x_i + x_f)$
 - e. $x_i + x_f$.
 - ANS: C
- PTS: 1
- DIF: Easy
- 50. The area under a graph of a_x vs. t from $t = t_i$ to $t = t_f$ represents
 - a. $x_f x_i$.
 - b. $v_f v_i$.
 - c. x_{avg} .
 - d. vavg.
 - e. a_{avg} .
 - ANS: B
- PTS: 1
- DIF: Easy
- 51. In 20 minutes, Kara ran 2.40 km on a treadmill facing due east. Relative to the gym, what were her displacement and average velocity during this time interval?
 - a. 0; 0
 - b. 0; 2.00 m/s
 - c. 2.40 km, east; 0
 - d. 2.40 km, east; 2.00 m/s, east
 - e. 2.40 km, west; 2.00 m/s, west
 - ANS: A
- PTS: 1
- DIF: Easy
- 52. A swimmer swims 20 laps in a north-south facing pool in 7.00 minutes. Her first lap is toward the north. Her displacement and average velocity are
 - a. 0; 0.
 - b. 0; 2.38 m/s, south.
 - c. 0; 2.38 m/s, north.
 - d. 1 000 m, south; 2.38 m/s, south.
 - e. 1 000 m, north; 2.38 m/s, north.
 - ANS: A
- PTS: 1
- DIF: Easy
- 53. Driver A is cruising along enjoying the fall colors. Driver B starts her car at the instant he passes her. Their velocities are shown as functions of time in the graph below. At what instants in time on the graph are drivers A and B side by side?



a. 0 s, 2 s

54.	4. Cart A, of mass m, starts from rest and travels in a straight line with acceleration a. It traverses a distance x in time t. Cart B, of mass 4m, starts from rest and travels in a straight line with acceleration									
	$\frac{\alpha}{2}$. At time t it has traversed the distance a. x									
	a. $\frac{x}{4}$. b. $\frac{x}{2}$.									
	c. x. d. 2x. e. 4x.									
	ANS: B	PTS: 2	DIF:	Average						
55.	Cart A, of mass m , so v in time t . Cart B, of time t it has reached a. $\frac{v}{4}$. b. $\frac{v}{2}$. c. v . d. $2v$. e. $4v$. ANS: B	f mass $4m$, starts from		_		in a. It reaches velocity in acceleration $\frac{\alpha}{2}$. At				
56.	The small circles in the diagram below represent the positions along the <i>x</i> axis of a body at equal time intervals. Assume the body moves in a straight line.									
	<i>t</i> = 0 1	2 3, 4	,5 6 •	7 ●	8	9 •				
	This diagram is most likely to describe a. a swimmer swimming laps. b. an exercise on a rowing machine. c. a person on a treadmill. d. a tennis ball during a volley. e. a runner who tripped, fell, rose, and continued racing.									
	ANS: E	PTS: 2	DIF:	Average						
57.		tions in an order that will	at assists ir l work best	understanding t most often is	he physical p	I. The best strategy is to principles involved. Of , mental	1			

DIF: Average

b. 0 s, 4 s c. 2 s, 4 s d. 2 s, 6 s e. 4 s, 6 s

ANS: D

PTS: 2

- representation.
- b. pictorial representation, mental representation, mathematical representation, tabular representation.
- c. mathematical representation, pictorial representation, tabular representation, mental representation.
- d. mathematical representation, tabular representation, mental representation, pictorial representation.
- e. mental representation, pictorial representation, tabular representation, mathematical representation.

ANS: E PTS: 1 DIF: Easy

- 58. The speed of an object is given by $v = 5.00t^2 + 4.00t$ where v is in m/s and t is in s.What is the acceleration of the object at t = 2.00 s?
 - a. 5.00 m/s^2
 - b. 9.00 m/s^2
 - c. 10.0 m/s^2
 - d. 14.0 m/s^2
 - e. 20.0 m/s^2

ANS: E PTS: 2 DIF: Average

- 59. A particle is moving at constant velocity. Its position at t = 1.0 s is 3.0 m and its position at t = 4.0 s is 15.0 m. What is the slope of the position-time graph for this particle?
 - a. 0, since this is a constant velocity situation.
 - b. 4.0 m/s
 - c. 4.0 m/s^2
 - d. 9.0 m/s
 - e. 12 m/s^2

ANS: B PTS: 2 DIF: Average

- 60. A particle is moving with a constant acceleration of 4.0 m/s^2 . Its speed at t = 1.0 s is 4.0 m/s and at t = 3.0 s it is 12.0 m/s. What is the area under the position-time graph for the interval from t = 1.0 s to t = 3.0 s?
 - a. 8.0 m/s
 - b. 8.0 m
 - c. 12 m
 - d. 16 m
 - e. 16 m/s^2

ANS: D PTS: 2 DIF: Average

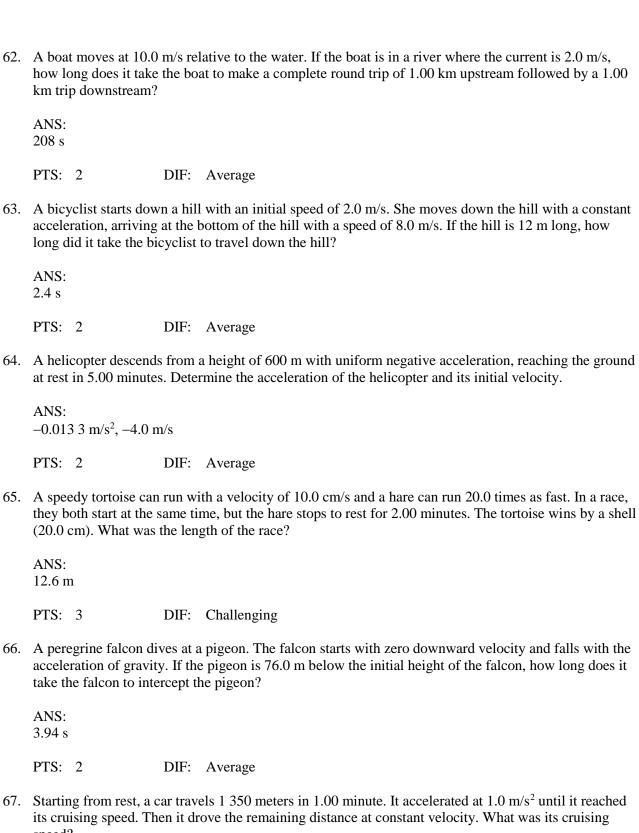
PROBLEM

61. A 50-gram superball traveling at 25.0 m/s is bounced off a brick wall and rebounds at 22.0 m/s. A high-speed camera records this event. If the ball is in contact with the wall for 3.50 ms, what is the average acceleration of the ball during this time interval?

ANS:

13 400 m/s²

PTS: 2 DIF: Average



speed?

ANS: 30 m/s

PTS: 3 DIF: Challenging

Test Bank for Physics for Scientists and Engineers 9th Edition by Serway

Full Download: http://downloadlink.org/product/test-bank-for-physics-for-scientists-and-engineers-9th-edition-by-serway/

68. A car originally traveling at 30 m/s manages to brake for 5.0 seconds while traveling 125 m downhill. At that point the brakes fail. After an additional 5.0 seconds it travels an additional 150 m down the hill. What was the acceleration of the car after the brakes failed?

ANS: 4.0 m/s²

PTS: 2 DIF: Average