Name:		Class:	Date:
Access 2013 C	hapter 01: Databases ar	nd Database Objects	
characters may ex	ceed 255.		
•	b. Long Text		
c. Variable	d. Character		
ANSWER:	)		
POINTS:	[		
REFERENCES: A	AC 9		
	data type can store a nber by 1 as each new recor	unique sequential number that Accest is added.	s assigns to a record. Access will
a. Sequential	b. ValueIncrement		
c. Incrementa	d. AutoNumber		
ANSWER:	l		
POINTS:			
REFERENCES: A	AC 9		
a. Attachmen	t b. File	n an attached file, such as an image, d	ocument, chart, or spreadsheet.
c. Document	d. Extend		
	<b>l</b>		
POINTS:			
REFERENCES: A	AC 9		
10. A field whose	data type is can store	an OLE object, which is an object lir	nked to or embedded in the table.
a. Illustration	b. Image		
c. Bitmap	d. OLE object		
ANSWER:	l		
POINTS:			
REFERENCES: A	AC 9		
11. A field whose a. URL	data type is can store b. Web	text that can be used as a hyperlink a	ddress.
c. Placeholde	r d. Hyperlink		
ANSWER:	l		
POINTS:			
REFERENCES: A	AC 9		
12. When you assidatasheets and in:	ign a(n) to a field, Ac forms.	cess will display the value you assign	, rather than the field name, in
a. alternate	b. caption		
c. abbreviatio	n d. tag		
ANSWER:			
POINTS:	1		

Name:			Class:	Date:
Access 2013	Chapt	er 01: Databases ar	nd Database Objects	
13. When you can a. AutoNum c. ID		table in Datasheet view b. AutoFill d. PrimaryID	w, Access automatically adds a field c	alled as the first field in the table.
ANSWER:	c	y ==		
POINTS:	1			
REFERENCES:	AC 1	1		
14. To define an		onal field in Datasheet b. Add Field	view, tap or click the column he	eading.
c. Click to A	Add	d. Insert Field		
ANSWER:	c			
POINTS:	1			
REFERENCES:	AC 1	4		
15. To undo the a. Cancel		ecent change to a table everse	e structure, tap or click the button	n on the Quick Access Toolbar.
c. Back	d. U	ndo		
ANSWER:	d			
POINTS:	1			
REFERENCES:	AC 1	5		
		a table, press and hold	or right-click the column heading for	the field, and then tap or click or
the shortcut men a. Remove l		b. Delete Field		
c. Delete Co			2	
ANSWER:	b	u. Kemove Colum	11	
POINTS:	1			
REFERENCES:		5		
REI EREIVEES.	710 1	3		
		e of a field, press and I n type the desired field		g for the field, tap or click on the
a. Change C	Column	b. Rename Colun	nn	
c. Change F	ield	d. Rename Field		
ANSWER:	d			
POINTS:	1			
REFERENCES:	AC 1	5		
18. To show the Currency.	symbo	ol for the Euro instead	of the dollar sign, change the pro	operty for the field whose data type is
a. Field Size	e b	. Format		
c. Caption	d	. Description		
ANSWER:	b	•		
POINTS:	1			
REFERENCES:	AC 1	5		

Name:	Class:	Date:
-------	--------	-------

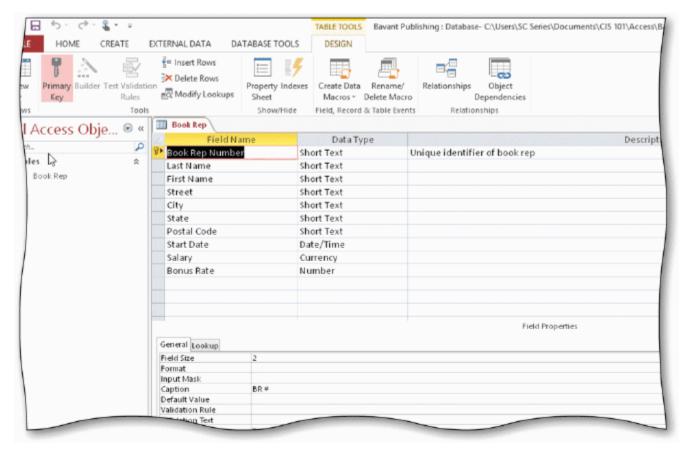
- 19. To insert a field between existing fields, press and hold or right-click the column heading for the field that will follow the new field, and then tap or click \_\_\_\_\_ on the shortcut menu.
  - a. Insert Column b. Insert Field
  - c. Add Column d. Add Field

ANSWER: b
POINTS: 1

REFERENCES: AC 15-AC 16

- 20. To open a table in Design view, press and hold or right-click the table in the Navigation Pane and then tap or click \_\_\_\_\_ on the shortcut menu
  - a. Table Design b. Layout View
- c. Structure View d. Design View

ANSWER: d
POINTS: 1
REFERENCES: AC 17



- 21. In the accompanying figure, the key symbol that appears in the row selector for the Book Rep Number field indicates that Book Rep Number is the \_\_\_\_ for the table.
  - a. principal key b. foreign key
  - c. main key d. primary key

ANSWER: d

Name:	Class	::Da	ate:
Access 2013 Chap	pter 01: Databases and Database Objection	cts	
POINTS: 1			
REFERENCES: AC	: 17		
a. Structure view	ying figure, the Book Rep table displays in _w b. Design view d. Table view	·	
a. row selector c. field bar ANSWER: a	ying figure, the small box or bar to the left of b. field selector d. current field bar	each field is called the	
POINTS: 1			
REFERENCES: AC	18		
a. Add New	to a table, tap or click the record button. b. New (blank) d. Insert (New)		
25. You can place an a. F2 b. F3 c. F4 d. F5  ANSWER: a POINTS: 1  REFERENCES: AC	n insertion point by tapping or clicking in the	field or by pressing	
26. To delete a record a. CTRL+DELE c. DELETE  ANSWER: c POINTS: 1 REFERENCES: AC	d. CTRL+K	rd, and then press the key(s).	
	Correct rules and exceptions to the rules, tap or click Proofing in the dialog box that display b. Manage d. Grammar	_	view, tap or click

Name:			Class:	Date:
Access 2013 C	Chapter (	01: Databases and Database	Objects	
REFERENCES:	AC 23			
a. status bar	-	the layout of a table, tap or click b. TABLE TOOLS tab	the Save button on t	the
C	n Pane d	d. Quick Access Toolbar		
	u 1			
REFERENCES:				
29. To change the	_	-	pe, tap or click the _	button on the PRINT PREVIEW tab.
c. Switch Ori	ientation	d. Landscape		
ANSWER:	d			
POINTS:	1			
REFERENCES:	AC 31			
a. DATABA	SE TOO		e ribbon.	
c. EXTERNA		A d. IMPORT		
	C			
POINTS:				
REFERENCES:	AC 33			
_	_	n Pane, tap or click the But ane b. Open Pane	on.	
c. Shutter Ba	r Open/C	Close d. Navigation Bar Show	/Hide	
ANSWER:	c			
	1			
REFERENCES:	AC 40			
_	uery using		on the ribbon as	nd then click the Query Wizard button.
a. CREATE	TECT	b. INSERT		
c. NEW OBJ ANSWER:		d. REPORT		
	a 1			
REFERENCES:				
KEI EKENCES.	AC 40			
33. To view the re on the short			right-click the query	in the Navigation Pane and tap or click
a. Datasheet		b. Open		
c. Results Vi		d. Run		
	b			
POINTS:	1			
REFERENCES:	AC 42-A	.C 43		

Name:			Class:	Date:
Access 2013	Chapter 01	: Databases and D	Oatabase Objects	
34. To change the		a query, press and ho	ld or right-click the query in the	e Navigation Pane and then tap or click
a. Open		SQL		
_	indow d.	Design View		
ANSWER:	d	_		
POINTS:	1			
REFERENCES:	AC 42			
a. Layout	b. Report	Layout	d in Layout view, tap or click _	on the CREATE tab.
-	d. Simple	Report		
ANSWER:	c			
POINTS:	1			
REFERENCES:	AC 49			
a. Quit	b. Stop	ck the button or	n the right side of the title bar.	
	d. Close			
ANSWER:	d			
POINTS:	1			
REFERENCES:	AC 56			
37. To back up t	the database	that is currently open	, use the command on the	e Save As tab in the Backstage view.
-		b. Back Up Curren		Č
c. Save As l	Back Up	d. Back Up Databa	ise	
ANSWER:	d			
POINTS:	1			
REFERENCES:	AC 56			
38. To compact	and repair a	database, tap or click	the button in the Info gallo	ery in the Backstage view.
a. Restore	b. Fiz	-		
c. Compact	ion d. Co	ompact & Repair		
ANSWER:	d	•		
POINTS:	1			
REFERENCES:	AC 57			
39. To delete a c	latabase obie	ect, press and hold or	right-click the object in the Na	vigation Pane and then tap or click
on the shortcut i	-	r	<b>8 .</b>	
a. Erase	b. Trash			
c. Delete	d. Remove			
ANSWER:	c			
POINTS:	1			
REFERENCES:	AC 58			

Name:	Class:	Date:
Access 2013 Chapter 01: Databases	and Database Objects	
40. To rename a database object, press and on the shortcut menu.	I hold or right-click the object in the Na	vigation Pane and then tap or click
a. New Name b. Redefine		
c. Rename d. Save Name		
ANSWER: c		
POINTS: 1		
REFERENCES: AC 58		
<b>Modified Multiple Choice</b>		
41. File names cannot contain a(n)		
a. question mark (?) b. colon (:)		
c. space d. underscore		
ANSWER: a, b		
POINTS: 1		
REFERENCES: AC 7		
42. Field names cannot contain		
a. square brackets ([]) b. periods	(.)	
c. hyphens (-) d. accent g		
ANSWER: a, b, d		
POINTS: 1		
REFERENCES: AC 8		
43. The Access window consists of a varie	ty of components. These include the	
a. Navigation Pane b. Content par	e	
c. Object tabs d. Quick Acce	ss Toolbar	
ANSWER: a, c, d		
POINTS: 1		
REFERENCES: AC 8		
44. A field with a Yes/No data type can sto a. True/False b. One/Zero	ore only one of two values. The choices	are
c. Yes/No d. On/Off		
ANSWER: a, c, d		
POINTS: 1		
REFERENCES: AC 9		
45. You can create a table in		
a. Design view b. Blank view		
c. Layout view d. Datasheet view		
ANSWER: a, d		
POINTS: 1		

Name:		Class:	Date:
Access 2013	Chapter 01: Databases and Dat	abase Objects	
REFERENCES:	AC 10		
46. In Access, th	ne columns in a table are called reco	rds.	
a. True			
b. False			
ANSWER:	False		
POINTS:	1		
REFERENCES:	AC 3		
-	entifier also is called a primary key.		
a. True			
b. False			
ANSWER:	True		
POINTS:	1		
REFERENCES:	AC 3		
	eld names cannot contain digits.		
a. True			
b. False			
ANSWER:	False		
POINTS:	1		
REFERENCES:	AC 8		
	ion Pane contains a list of all the obj	jects in the database.	
a. True			
b. False			
ANSWER:	True		
POINTS:	1		
REFERENCES:	AC 8		
50. In Datasheet a. True	view, a table is represented as a col	lection of rows and columns called a list.	
b. False			
ANSWER:	False		
POINTS:	1		
REFERENCES:			
	m number of characters allowed in a	a field whose data type is Short Text is 255 cl	haracters.
a. True			
b. False	m		
ANSWER:	True		

POINTS:

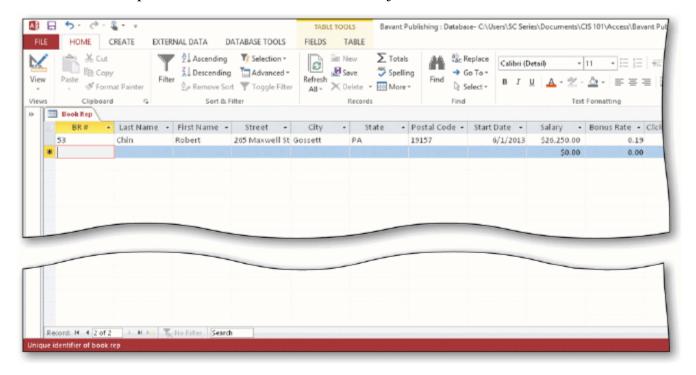
Name:		Class:	Date:
Access 2013 (	Chapter 01: Datab	ases and Database Objects	
a. True	ontain numbers but w	ill not be used for arithmetic operations usually	are assigned a data type of Memo.
b. False			
ANSWER:	False		
POINTS:	1		
REFERENCES:	AC 9		
53. The Currency	y data type is used fo	r fields that contain only monetary data.	
b. False			
ANSWER:	True		
POINTS:	1		
REFERENCES:	AC 9		
where the total n a. True b. False	umber of characters	or a field that can store a variable amount of text may exceed 255.	t or combinations of text and numbers
ANSWER:	False		
POINTS:	1		
REFERENCES:	AC 9		
a. True	s first creates a datab	ase, it automatically creates a table.	
b. False	T		
ANSWER:	True		
POINTS: REFERENCES:	l AC 11		
REFERENCES.	AC II		
56. One way to ι a. True b. False	undo changes to a fiel	d is to click the Undo button on the status bar.	
ANSWER:	False		
POINTS:	1		
REFERENCES:	AC 15		
57. The AutoErr a. True b. False	or Correction feature	of Access corrects common data entry errors.	

False

ANSWER:

POINTS:

Name:	Class:	Date:
-------	--------	-------



- 58. As shown in the accompanying figure, you can move to the end of a table to a position for entering a new record by clicking the Insert record Navigation button.
  - a. True
  - b. False

ANSWER: False **POINTS:** REFERENCES: AC 26

- 59. As shown in the accompanying figure, you can use the Last record button to move to the last record in the table.
  - a. True
  - b. False

ANSWER: True **POINTS:** 1 REFERENCES: AC 26

- 60. As shown in the accompanying figure, you can move to the first record in a table by clicking the Start record Navigation button.
  - a. True
  - b. False

ANSWER: False **POINTS:** 1

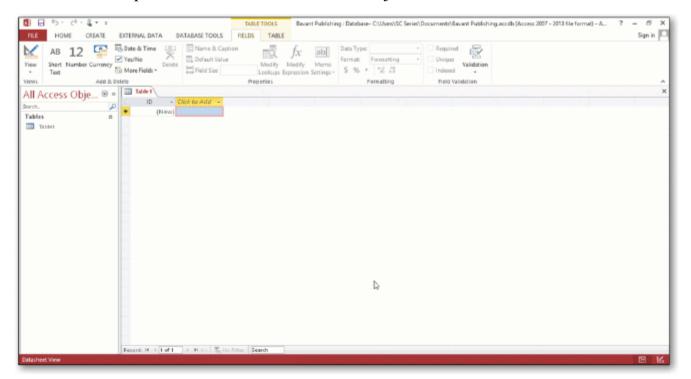
- REFERENCES: AC 26
- 61. Changing the column width in a datasheet changes the structure of a table.
  - a. True
  - b. False

Name:		Class:	Date:
Access 2013	Chapter 01: Databases	s and Database Objects	
ANSWER:	False		
POINTS:	1		
REFERENCES:	AC 28		
62. Landscape of a. True b. False	prientation means the prin	tout is across the length (height) of the page	
ANSWER:	True		
POINTS:	1		
REFERENCES:			
63. To print a w a. True b. False	ide database table, a table	e whose contents do not fit on the screen, yo	u will need portrait orientation.
ANSWER:	False		
POINTS:	1		
REFERENCES:	AC 29		
64. To preview a. True b. False	and then print the content	s of a table, use Table Preview.	
ANSWER:	False		
POINTS:	1		
REFERENCES:			
a. True	lisplays a single record at	a time.	
b. False	<b>T</b>		
ANSWER:	True		
POINTS:	1		
REFERENCES:	AC 45		
66. Layout view a. True b. False	shows a report on the scr	reen and allows the user to make changes to	the report.
	T.		
ANSWER:	True		
POINTS:	1		
REFERENCES:	AC 50		
a. True	operties are associated wit	th all Microsoft Office documents and inclu	de author, title, and subject.
b. False			
ANSWER:	True		
POINTS:	1		

Name:		Class:	Date:
Access 2013	Chapter 01: Databases and	d Database Objects	
REFERENCES:	AC 54		
68. The DATAB	SASE TOOLS tab provides co	mmands to save a database with anot	her name.
a. True			
b. False			
ANSWER:	False		
POINTS:	1		
REFERENCES:	AC 57		
69. Each custom relationship. a. True	er has one book rep, but each	book rep can have many customers.	This is an example of a one-to-many
b. False			
ANSWER:	True		
POINTS:	1		
REFERENCES:	AC 62		
70. Redundancy a. True	means storing the same fact i	n more than one place.	
b. False			
ANSWER:	True		
POINTS:	1		
REFERENCES:	AC 62		
	database describes a database	e that consists of a collection of tables	s, each of which contains information
ANSWER:	False - relational		
POINTS:	1		
REFERENCES:	AC 2		
72. A field that h	nas the <u>Calculated</u> data type ca	an store a unique sequential number th	hat Access assigns to a record.
ANSWER:	False - AutoNumber		
POINTS:	1		
REFERENCES:	AC 9		
Rename Field or	n the shortcut menu.	old or right-click the column heading	for the field, and then tap or click
ANSWER:	True		
POINTS:	1		
REFERENCES:	AC 15		
			n heading for the field that will follow
me new meid, an ANSWER:	-	<u>imn</u> on the shortcut menu.	

Name:		Class:	Date:
Access 2013	Chapter 01: Databases	s and Database Objects	
POINTS:	1		
REFERENCES:	AC 15-AC 16		
	ield, press and hold or rig	tht-click the column heading for the field	, and then tap or click <u>Remove</u> Field on
ANSWER:	False - Delete		
POINTS:	1		
REFERENCES:	AC 15		
database; ask an		vare that can be used to create a database; erning the data in the database; and create system	
POINTS:	1		
REFERENCES:	AC 2		
77. The rows in	the tables are called	·	
ANSWER:	records		
POINTS:	1		
REFERENCES:	AC 3		
78. A(n)	contair	ns a specific piece of information within a	a record.
ANSWER:	field		
POINTS:	1		
REFERENCES:	AC 3		
79. A unique ide	entifier also is called a(n)		
ANSWER:			
POINTS:	1		
REFERENCES:	AC 3		

Name:	Class:	Date:
-------	--------	-------



80. In the accom	npanying figure, the	Pane contains a list of all the objects in the database.
ANSWER:	Navigation	
POINTS:	1	
REFERENCES:	AC 7	
81. In the accom	npanying figure, the words Datasheet Vi	ew at the lower left of the screen appear on the
ANSWER:	status bar	
POINTS:	1	
REFERENCES:	AC 7	
82. In the accomarea.	npanying figure, the entire area that disp	lays on the screen is called the work
ANSWER:	Access	
POINTS:	1	
REFERENCES:	AC 7	
		_ for the open objects appear at the top of the work area.
ANSWER:	•	
POINTS:	1	
REFERENCES:	AC 7	
84. In the accom	npanying figure, the database name, Bav title bar	ant Publishing appears on the

1

**POINTS:** 

Name:		Class:	Date:
Access 2013	Chapter 01: Databases	and Database Objects	
	npanying figure, the button o change the view that is co	as at the bottom-right edge of the screen a urrently displayed.	ure buttons,
POINTS:	1		
REFERENCES:	AC 7		
86. The	data type	e in Access is referred to as Money in SQ	L Server.
ANSWER:	Currency		
POINTS:	1		
REFERENCES:	AC 9		
		data type in prev	vious editions of Access.
ANSWER:	Text		
POINTS:	1		
REFERENCES:	AC 9		
88	view has mor	re functionality for creating a table than I	Datasheet view.
ANSWER:	Design		
POINTS:	1		
REFERENCES:	AC 10		
	additional field in Datasho en type the field name. Click to Add	eet view, tap or click the	column heading, select the
POINTS:	1		
REFERENCES:	AC 14		
		s, press and hold or right-click the colum on the shortcut menu.	n heading for the field that will follow
POINTS:	1		
REFERENCES:	AC 15-AC 16		
91. Society encoconsumed and e <i>ANSWER:</i>	ourages users to contribute nvironmental waste genera green	to computing, was ted when using computers, mobile devices	which involves reducing the electricity es, and related technologies.
POINTS:	1		
REFERENCES:	AC 29		
92. A hard copy	or	is information that exists on a physical	l medium such as paper.
ANSWER:	printout	- 7	
POINTS:	1		
REFERENCES:	AC 29		

Name:		Class:	Date:
Access 2013	Chapter 01: Databases a	nd Database Objects	
93	refers to the pro	ocess of determining the tables and fiel	lds that make up the database.
ANSWER:	Database design	G	•
POINTS:	1		
REFERENCES:	AC 58		
94. The determin	nation of database requireme	ents is part of a process known as	
ANSWER:	systems analysis		
POINTS:	1		
REFERENCES:	AC 58		
95. Designing to	omit	will help to produce good and valid	d database designs.
ANSWER:	redundancy		
POINTS:	1		
REFERENCES:	AC 63		
96. Discuss the	difference between the way A	Access saves a record and the way Exc	cel saves a row in a worksheet.
ANSWER:		nove to another record, the record is so ws is not saved until the entire workshe	
POINTS:	1		
REFERENCES:	AC 22		
TOPICS:	Critical Thinking		

Customer Number	Customer Name	Street	 Book Rep Number	Last Name	First Name
ASU37	Applewood State University	300 University Ave.	 42	Perez	Melina
BCJ21	Brodkin Junior College	4806 Park Dr.	 42	Perez	Melina
CSD25	Cowpens ISD	829 Wooster Ave.	 53	Chin	Robert
CSU10	Camellia State University	725 Camellia St.	 53	Chin	Robert
DCC34	Dartt Community College	3827 Burgess Dr.	 65	Rogers	Tracy

97. In the accompanying figure, book rep names appear more than once in the table. Storing this data on multiple records is an example of redundancy which can cause several problems.

What are these problems? What is the solution to the problem?

*ANSWER: Redundancy causes the following problems:* 

- 1. Wasted storage space. The same name is stored more than once. It should be stored only once.
- 2. More complex database updates. If the same name is stored more than once and the individual's name changes, then the name would need to be changed in several different places.

Name. Class. Date.	Name:	Class:	Date:
--------------------	-------	--------	-------

3. A possibility of inconsistent data. There is nothing to prohibit a name being changed on one record and not on another.

The solution to the problem is to place the redundant data in a separate table.

POINTS: 1

REFERENCES: AC 63

TOPICS: Critical Thinking

98. When you create a database, you should follow some general guidelines for database design. What are these nine guidelines?

ANSWER:

The nine guidelines are:

- 1. Identify the tables that will be included in the database.
- 2. Determine the primary keys for each of the tables.
- 3. Determine the additional fields that should be included in each of the tables.
- 4. Determine relationships between the tables.
- 5. Determine data types for the fields in the tables.
- 6. Determine additional properties for fields.
- 7. Identify and remove any unwanted redundancy.
- 8. Determine a storage location for the database.
- 9. Determine the best method for distributing the database objects.

POINTS: 1

REFERENCES: AC 64

TOPICS: Critical Thinking

### **Critical Thinking Questions**

#### **Case 1-1**

Joe has been asked to create a Special Projects database for his company. The database is to track employees and the special projects to which the employees may be assigned. A special project can have between 2 and 5 employees assigned to it. He has determined that he needs the following tables:

Employee (Social Security Number, Last Name, First Name, Street Address, City, State,

Postal Code, Hourly Pay Rate, Project Code)

Project (Project Code, Project Name, Total Hours, Completion Date)

99. Which field in the Employee table should be the primary key and why?

ANSWER: Social Security Number should be the primary key because the values in the field will be unique for each

record.

POINTS: 1

REFERENCES: AC 60

TOPICS: Critical Thinking

100. Which field in the Project table should be the primary key and why?

ANSWER: Project Code should be the primary key because you can assign unique values to the field.

POINTS: 1
REFERENCES: AC 60

TOPICS: Critical Thinking

Name:		Class:	Date:
Access 2013	Chapter 01: Databases an	d Database Objects	
Critical Thinkin Case 1-2	ng Questions		
Now that Joe has the fields in each		nined the primary and foreign keys, h	e needs to determine the data types for
101. What data t <i>ANSWER: POINTS:</i>	ype should Joe use for the Co Joe should use the Date & T	ompletion Date field? Time data type because dates will be st	ored in the field.
REFERENCES:			
TOPICS:	Critical Thinking		
102. What data t		ocial Security Number field? Why? kt data type. Even though the field conns.	ntains numbers, the field will not be
POINTS:	1		
REFERENCES:	AC 9		
TOPICS:	Critical Thinking		
Identify the lette a. AutoNumber b. Layout view c. DBDL d. Report view e. Long Text f. Currency	r of the choice that best matc	hes the phrase or definition.	
g. Metadata h. Print Preview			
<ul><li>i. Short Text</li><li>j. status bar</li></ul>			
REFERENCES:	AC 9 AC 8 AC 9 AC 9 AC 9 AC 58 AC 50 AC 50		

103. Field can store a variable amount of text or combinations of text and numbers where the total number of characters may exceed 255.

ANSWER: e
POINTS: 1

104. Presents information about the database object, the progress of current tasks, and the status of certain commands and

AC 54

111. View that shows a report on the screen and does not allow changes to the report.

ANSWER: d POINTS: 1

112. Can include such information as the file's author, title, or subject.

ANSWER: g POINTS: 1